March 2023 Japan International Corporation of Welfare Services JICWELS



Guide to the Care Process for Prospective EPA Certified Care Workers

# JİCWELS

## About this Guide

### **Objective of the Guide**

This guide is designed to help prospective EPA certified care workers understand how the care process develops.

#### How to use the Guide

The Japanese language used has been designed to be as easy as possible to use for prospective EPA certified care workers who have been working at a nursing care facility for 6 to 12 months.

Please read about the care process, which is also explained in Chapter 1, Sections 2–3 of the Care Introductory Training textbook.

If there are terms you don't understand, translations are available, so please look at them.

### After reading the Guide

Learn more by reading textbooks that describe the care process in detail.

## 1. What is the care process?

While you're doing daily care work, do you think about the "care process?"

The goal of care is enabling each user to live the life that they desire, in a way that suits them. The care process is a process of thinking to accomplish goals.

In order for you to work as certified care workers in the future, it is important that you are able to provide <u>care</u> <u>based on the care process</u>.

When you started working in the care industry, other people at the facility surely taught you how to provide care tailored to each user. How do you think they came up with this method of care?

Those who came before you devised this method based on their understanding of each individual user's condition. This is the method of "care based on the care process."

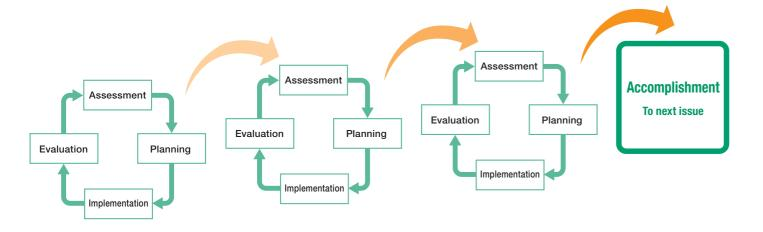
Let's take a look at the care process together.

## 2. The Care Process

There are **four processes** in the nursing care process: **Assessment**, **Planning**, **Implementation**, and **Evaluation**.

In the care process, these **four processes** are repeated until the goal is achieved.

Let's take a look at the **four processes**.



**Assessment** Gather the information necessary for the user to live the life they want; for example, their mental and physical condition, what they are worried about, and what they are looking forward to in their current life. Then, organize and analyze the collected information to consider their issues and needs in daily life.

**Planning** Consider what kind of nursing care is necessary to resolve the life problems and needs identified in the assessment. Specific plans are made so that everyone who supports the user, including care workers, nurses, and counselors, can understand what the goals are and what kind of support must be implemented for the user to live the life they want.

**Implementation** Support is implemented according to the care plan. Confirm the user's intentions, and implement with an emphasis on independence, safety, and comfort. It is also important to keep records of what has been implemented, and to be able to share the user's information with other care workers, nurses, and counselors.

**Evaluation** Looking at the record of the support implemented, evaluate if the goals were achieved and if the method of support was appropriate for the user. If the goals were achieved, move on to the next issue. If the goals were not achieved, or if something is discovered that needs to be corrected, rethink the plan. To do this, another assessment must be carried out.

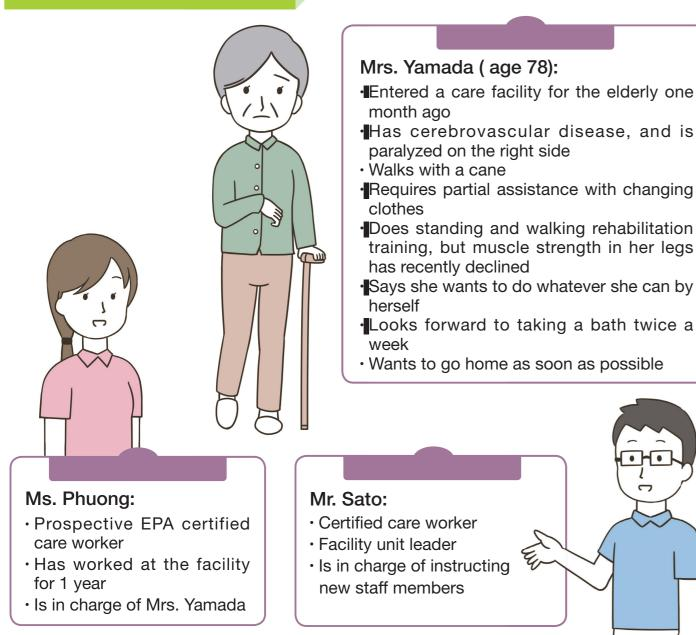
Providing <u>care based on the care process</u> in this way brings users closer to the life they desire.



## **3. Examples of development of the** care process in care facilities

How is <u>care based on the care process</u> provided in nursing care facilities? Let's think about this using a specific example. Here are the characters who will appear in the example.

#### Introducing the Characters



# **Assessment** [Information Gathering 1]

Yamada's desired life. One day, Ms. Phuong visited Mrs. Yamada's room to discuss bathing time.



(1) Hello, Mrs. Yamada. What time do you want to bathe today?

(2) Oh, that's right ... I'm looking forward to bathing because it feels good and it lifts my mood, but ...



(3) She says, "I'm looking forward to bathing," but it feels like there's something else she wants to tell me.

(4) What's the matter?

(5) Last time, I had some trouble getting up from the shower chair.

## Let's look at a bathing scene and think about Mrs.



Mrs. Yamada



Mrs. Yamada

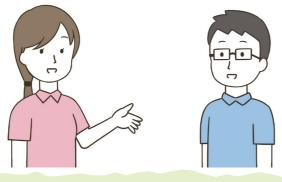
#### **Assessment [Information Gathering 2]**



Mrs. Yamada is looking forward to taking a bath, but she seems anxious because when bathing, it took her a long time to support herself using the shower chair and get up.

Why did Mrs. Yamada have such a hard time standing up?

### Ms. Phuong reported to Team Leader Sato about Mrs. Yamada.



First of all, let's gather information about Mrs. Yamada's bathing situation.

- (1) Ask other nursing staff, other personnel, and Mrs. Yamada's family about Mrs. Yamada's recent situation.
- (2) Carefully observe Mrs. Yamada's living conditions and movements.
- (3) Ask Mrs. Yamada about various things to draw out more information.
- (4) Check her medical record so far.



Team Leader Sato

### **Assessment** [Information Gathering 3]

## Talk with Mrs. Yamada and her family in greater detail.



How is your rehabilitation going? Do you find the rehabilitation difficult?

Is there anything we can do to help you bathe without worries?



What kind of bathing would Mrs. Yamada prefer?

My mom says, "It's getting harder to move my body, but I want to bathe without having to rely on others as much as possible."





Is it difficult for you to get into the bathtub?

Oh, that's right ...



Mrs. Yamada



### **Assessment** [Information Gathering 4]

Talk to other professionals involved in caring for Mrs. Yamada.



How was Mrs. Yamada's bathing experience last time?

Mrs. Yamada put her hands on the edge of the chair and tried to stand up by herself. It took a long time and she seemed to have had difficulty.



Care worker



Please tell me about the condition of Mrs. Yamada's legs.

She has been doing weekly standing rehabilitation, but her muscle strength seems to have been deteriorating recently.



Rehabilitation staff

## **Assessment** [Information Gathering 5]

Organize the information about Mrs. Yamada's bathing.

> She looks forward to taking a relaxing bath by herself. She says that taking a bath feels good and lifts her mood.

Think about how she can take a pleasant, relaxing bath.

She can maintain a sitting position without.

Check what she can do now, and what has become difficult.



Gather more essential information to consider how to support her.

- · Age: 78 years old
- Gender: Female
- Illness, symptoms, etc.:
- (1) Cerebrovascular disease
- (2) Paralyzed on the right side

She changes her clothes and gets into the bathtub by herself.

She uses the handrails in the bathroom to move around. When she stands up from the shower chair, she supports herself with her hands on the edge of the chair. A care worker watches over her.

When she wants her back washed. she asks the care worker to do it.

When she stands up, the care worker assists her on the right side, where she is paralyzed.

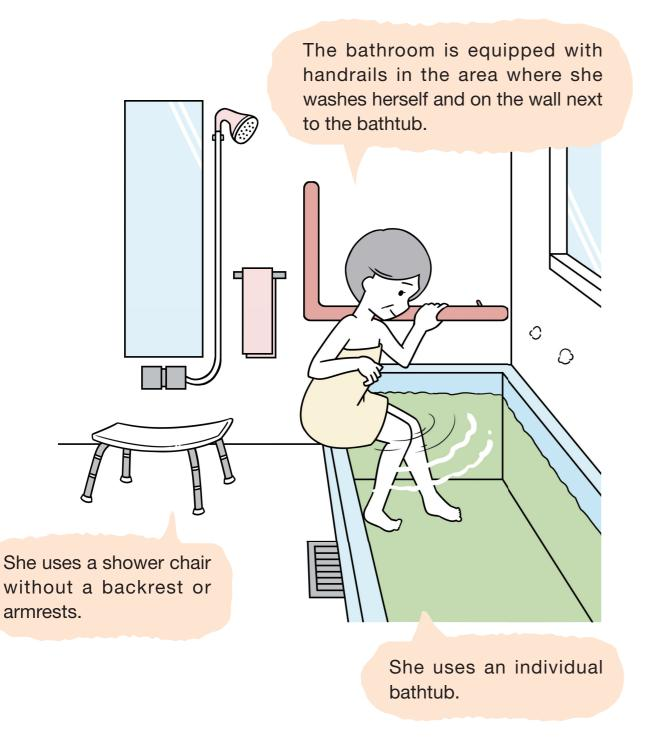
When the care worker tries to help her stand up, she says, "I can do it myself."

She says, "I find it hard to stand up from the shower chair when bathing."

> Check her bathing environment.

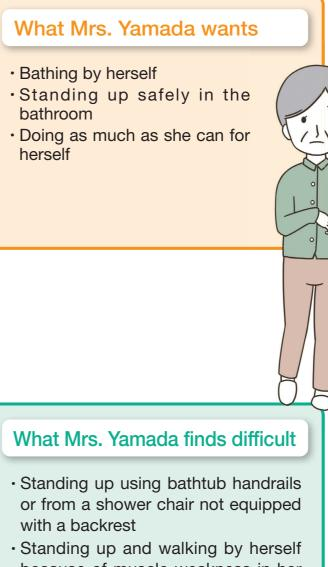
### **Assessment** [Information Gathering 6]

Check the environment of Mrs. Yamada's bathroom.

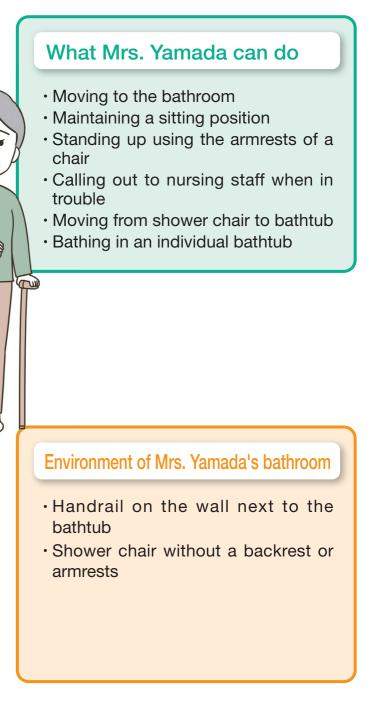


## **Assessment** [Information Gathering 7]

Organize all the information about Mrs. Yamada's current bathing situation.



because of muscle weakness in her legs



#### **Assessment [Information Gathering 8]**

### Summerize the information you have gathered into an assessment sheet.

	C	Details	of perso	onal situation & care		
Bathtub type	Individual bat		]Large ba ]Shower I			
Washing hair		Parti	ial assista	nce Full assistance		
Washing body	Independent Partial assistance Fullassistance					
Sponge bath/ Partial bath	Preparing supplies & cleanup Full body cleaning Hand/foot bathing Washing genital area					
Health or everyday problems of person requiring care and issues to be resolved						
Problems or issue	es to be resolved	Yes	Planning	Specific details/items of care to be addressed		
(1) Personal com requests	plaints or	$\bigcirc$				
(2) Family compla preferences	aints or			(1) She wants to take a relaxing bath alone, so she uses an individual bathtub.		
<ul><li>(3) Medical instructions and management.</li><li>(4) Problems with transfer and movement</li></ul>				(4) Due to weakened muscle strength in her legs, it is becoming difficult for her to stand up by putting		
		$\bigcirc$		her hands on the shower chair she currently uses, as well as enter the bathtub. For this reason, a care		
(5) Problems with washing body or hair		$\bigcirc$		(5) When she washes her back, the care worker		
(6) Problems with frequency of bathing				partially assists.		
(7) Problems with cleanliness	n physical			(8) The shower chair she is using does not have a backrest or armrests, so she may not feel stable when standing up or washing herself.		
(8) Other problems		$\bigcirc$				

\* This assessment sheet is an example. The name and format of the assessment sheet varies depending on the care facility.

Let's look at the assessment sheet used at this facility.

## Assessment [Analyze problems/Identify problems]

### Analyze the collected information, and identify the issues related to bathing for Mrs. Yamada.

Information	Analysis	Issues in daily life
<ol> <li>Wants to bathe by herself</li> <li>Wants to do as much as she can for herself</li> <li>Able to maintain a stable sitting position</li> </ol>	(3)(4)(5)(6) Although she is undergoing rehabilitation, her leg muscle strength is gradually declining, and it is now more difficult for her to stand up when taking a bath. In her current physical condition, she finds it difficult to stand up from a shower chair without a backrest	Care during bathing needs to take into account the user's current physical condition
<ul><li>(4) Undergoes rehabilitation, but muscle strength in her legs is declining</li></ul>	or armrests. (1)(2)(7) It is believed that she refuses assistance because she	Review the bathing environment
(5) Uses a shower chair without a backrest or armrests in the bathroom	wants to do whatever she can by herself. Support always needs to respect the person's feelings	We need to improve the way we look after her and provide safe bathing and support for her to live the way she wants.
(6) Has difficulty standing up even when holding onto a chair or handrail	(4)(5)(6) When standing up, she may be in an unstable posture, which can lead to accidents such as collapsing. After an accident, her physical condition	
(7) Says, "I can do it myself,"	may deteriorate even further.	wanto.
when a care worker tries to help her stand up from the shower chair	Her desire to take a relaxed bath and to do as much as possible on her own may decline, leading in turn to decreased enjoyment and motivation for life.	

Ms. Phuong

environment in which Mrs. Yamada can stand up safely by herself, rather than being assisted by a care worker.

Yes, I agree. Let's think about what kind of bathing environment would be best for her. First of all, let's set a goal.



Team Leader Sato

#### Drafting a care plan

With the goal of enabling Mrs. Yamada to bathe in a safe and relaxing way, the following support is planned.

(1) Change to a shower chair with a backrest and armrests.



(2) The care worker watches over Mrs Yamada from a place where she can be supported (on her right side) if she seems unstable.



Ms. Phuong proposed the changes in support to Mrs. Yamada, and Mrs. Yamada agreed.

#### Drafting a care plan

Create a care plan enabling Mrs. Yamada to bathe in a safe and relaxing way.

Issues in daily life	Short-term goal	
Care during bathing needs to take into account the user's current physical condition Need to review her bathing environment and improve the way care workers watch over her to provide safe bathing and support for her to live the way she wants	Ability to bathe in a safe and relaxing way	1. ( 1) ( 2) ( 1) Fre 2. \ 1) \ 2) ( 1)

\* This care plan is an example only. The name and format of the care plan varies depending on the care facility.

#### Details and methods of support

#### Changing the shower chair

- Change to a shower chair with a backrest and armrests
- Observe and record her behavior when using it
- equency: During bathing, every time

#### Watching over her when she stands up

- Watch over her on her right side
- Check with her whether this posture helps her stand
- · Sitting shallowly in the shower chair
- · Positioning her feet back a little
- equency: During bathing, every time When she stands up

#### Let's look at the care plan used at this facility.

#### Implementation

Care workers support Mrs. Yamada when bathing according to the care plan.

Things to check when providing support

- (1) Is the shower chair easy to use?
- (2) When she stands up, is she stable?
- (3) What does Mrs. Yamada think about the new support method?



#### Implementation & Evaluation

Record and evaluate what was implemented, following the care plan.

#### Status of implementation

- 1. Changing the shower chair
- 1) Change to a shower chair with a backrest an Prior to first use, the height was adjusted. were made while checking with Mrs. Yamad The height was set so that both feet touch while sitting deeply in the chair. She said relief."
- 2) Observe and record her condition when usin When she used it for the first time: When sh she held onto the armrests. The care worke the shower chair when she sat down and When the care worker said, "It's okay, I'm chair," she nodded. She held onto the ar she stood up. She did not stagger or le excessively.
- 2. Watching over her when she stands up
- 1) Watch over her from her right side First time: When her stood up, the care worl
  - her right side and watched her while holding chair.
- 2) Check with her whether this posture helps h
  - · Sitting more shallowly in the shower chair
  - Positioning her feet back a little

First time: She sat shallowly in the chall holding on to the armrest as she moved. Ne worker asked her if she was pulling her fee nodded.

	Evaluation
nd armrests. Adjustments la. ned the floor d, "This is a	Since the care worker asked her to check the shower chair and adjusted the height before bathing day, she was able to bathe safely in her new environment.
ng the chair. The sat down, er supported d stood up. holding the mrest when ean forward	The shower chair was stable, but she seemed to have felt more stable because the care worker was holding the chair. She did not stagger or lean forward excessively.
ker stood by g the shower ner stand.	
ir. She was ext, the care et back. She	

#### **Evaluation**

One month has passed since implementation of the care plan, so the implemented content is evaluated.

- Was the goal achieved of enabling Mrs. Yamada to bathe in a safe and relaxing way?
- · Was it implemented as planned?
- Was she able to take a bath as she desired?
- Is there anything more we can support her to bathe safely?

Ms. Phuong reflected on what she had done to help Mrs. Yamada live the life she wanted. Then, in consultation with other professionals, Mrs. Yamada herself, and family members, she continued to provide ongoing support based on her reflections.

# 4. Conclusion

Have you understood the nursing care process?

Hopefully, you now understand that the care you are constantly performing for users is based on the care plan, and that the records and reports you make after providing care are used for assessments and evaluations.

The care process is a way of thinking that you need to fully understand as a certified care worker. When you are able to provide <u>care based on the care process</u>, you are able to provide support to help patients get closer to the life they desire.

In addition, the care process is one of the subjects on the National Exam for Care Workers. Studying the care process will get you closer to passing the exam.

If you want to learn and understand more about the care process, try reading the assessment sheets and care plans used at your facility.

You will find that each and every aspect of care you are currently providing to users is based on a solid rationale.





In order to provide <u>care based on the care process</u>, you need to consider the basis of each aspect of care in the course of your work.

Please also read the Care Introductory Training textbook that you used for care introductory training, as it contains translations and further details about the care process.

It may be difficult for you to understand the overall care process when providing care, but please continue your studies so that you can support users in living how they want to. We sincerely support you to become an ideal certified care worker by users and other personnel.

\* Please read Chapter 3, Section 1-1) of the Care Introductory Training textbook for an explanation of what an ideal care worker should be.

座長

委員	井口	健一郎	社会福祉法人小田原福特別養護老人ホーム潤
委員	今村	文典	公益社団法人 日本介護
委員	鎌田	裕子	社会福祉法人 聖隷福祉
委員	櫻井	博規	公益社団法人 全国老人介護人材対策委員会 外
委員	品川	智則	学校法人東京YMCA等 東京YMCA医療福祉専
委員	津田	理恵子	公益社団法人 日本介護 学校法人 行吉学園 神府
委員	二瓶	さやか	学校法人 十文字学園 十文字学園女子大学 人
委員	橋本	由紀江	一般社団法人国際交流
委員	原口	道子	公益財団法人 東京都医 社会健康医学研究セン・
委員	光山	誠	公益社団法人 全国老人 医療法人 敬英会 理事f

氏名

白井 孝子

- : 厚生労働省 社会・援護局 福祉基盤課 福祉人材確保対策室 局:公益社団法人 国際厚生事業団

You can download the English, Indonesian, and Vietnamese versions of this Guide from this QR code.



#### 令和4年度 老人保健健康增進等事業

# EPAに基づく外国人介護福祉士候補者が受入れ施設で習得する

## 介護技術の統一的な評価方法を確立するための調査研究

- 検討委員会 委員名簿 -

(敬称略 座長を除き五十音順

所属·役職

学校法人 滋慶学園 東京福祉専門学校 副学校長

社会福祉法人 小田原福祉会 理事 閏生園 施設長

獲福祉士会 副会長

祉事業団 理事・常務執行役員

人福祉施設協議会 外国人介護人材対策部会 部会長

学院

專門学校 介護福祉科 専任教員

獲福祉士養成施設協会 教育力向上委員会委員 巨女子大学 健康福祉学部 社会福祉学科 教授

人間生活学部 人間福祉学科 准教授

秔&日本語支援Y 代表理事

医学総合研究所

ター 難病ケア看護ユニット 主席研究員

人保健施設協会 人材対策委員会 副委員長 長

#### EPA介護福祉士候補者が 介護過程を理解するための手引き

— 2023年3月発行 —

発行 公益社団法人 国際厚生事業団 国際・研修事業部

住所 東京都中央区銀座7丁目17-14 松岡銀七ビル3F

本手引きは、令和4年度厚生労働省老人保健健康増進等事業「EPAに基づく外国人介護福祉士候補者が受入れ施設で習得する 介護技術の統一的な評価方法を確立するための調査研究」において作成されたものです。